

Buy it for looks. Buy it for life.®

There is more than one version of this model. Page down to identify the version you have.

#### DESCRIPTION

- · Metal construction with finish identified by suffix
- 1/2" IPS connections will accept standard ball nose connection for 3/8" tubing
- Installation through 3 holes, 1" min. diameter, and 4" on center
- Includes pop-up waste assembly

# **OPERATION**

- · Lever handles
- Maximum handle rotation angle is 90° to full on
- Hot side counterclockwise to open (clockwise to close)
- Cold side clockwise to open (counterclockwise to close)

#### **FLOW**

- Water usage is limited to the maximum flow rates as indicated by the corresponding product markings
  - 1.2 gpm max (4.5 L/min) at 60 psi

#### **CARTRIDGE**

- 1234 Duralast® cartridge
- · Nonmetallic and stainless steel material

### **STANDARDS**

- Third party certified at WaterSense®, ASME A112.18.1/CSA B125.1, and all applicable requirements referenced therein including NSF 61/9 & 372
- Products marked with 1.2 gpm are compliant with California water efficiency regulations
- Complies with California Proposition 65 and with the Federal Safe Drinking Water Act
- ADA for lever handles

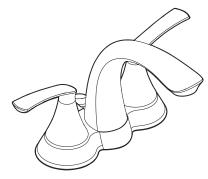
# **WARRANTY**

- · Limited lifetime warranty against leaks, drips and finish defects to the original homeowner
- 10 year warranty when used in a multifamily installation
- 5 year warranty when used in a commercial installation

# **OPTIONS** (See Illustrated Parts page)

• Thin and thick deck mounting hardware kits available

# **Specifications**



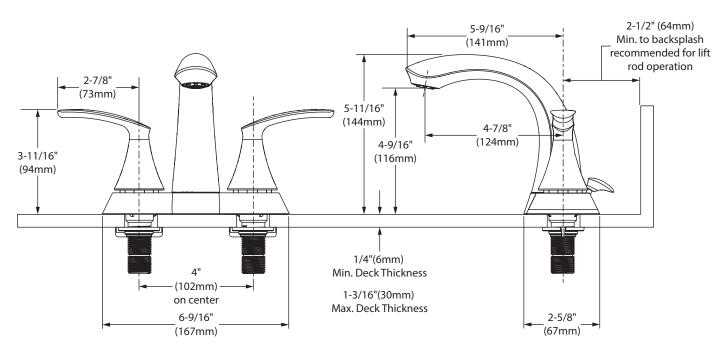
DARCY™

**Two-Handle 4" Centerset Lavatory Faucet** 

#### **Models:**

WS84550 series includes pop-up waste





# **CRITICAL DIMENSIONS**

(DO NOT SCALE)

FOR MORE INFORMATION CALL: 1-800-BUY-MOEN www.moen.com



Buy it for looks. Buy it for life.®

#### **DESCRIPTION**

- · Metal construction with finish identified by suffix
- 1/2" IPS connections will accept standard ball nose connection for 3/8" tubing
- Installation through 3 holes, 1" min. diameter, and 4" on center
- · Includes pop-up waste assembly

# **OPERATION**

- · Lever handles
- Maximum handle rotation angle is 90° to full on
- Hot side counterclockwise to open (clockwise to close)
- Cold side clockwise to open (counterclockwise to close)

#### **FLOW**

- Water usage is limited to the maximum flow rates as indicated by the corresponding product markings
  - 1.2 gpm max (4.5 L/min) at 60 psi

# **CARTRIDGE**

- 1224 cartridge
- · Nonmetallic and stainless steel material

#### **STANDARDS**

- Third party certified at WaterSense®, ASME A112.18.1/CSA B125.1, and all applicable requirements referenced therein including NSF 61/9 & 372
- Products marked with 1.2 gpm are compliant with California water efficiency regulations
- Complies with California Proposition 65 and with the Federal Safe Drinking Water Act
- ADA for lever handles

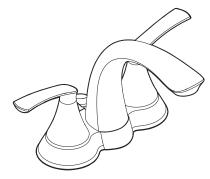
# **WARRANTY**

- · Limited lifetime warranty against leaks, drips and finish defects to the original homeowner
- 10 year warranty when used in a multifamily installation
- 5 year warranty when used in a commercial installation

# **OPTIONS** (See Illustrated Parts page)

• Thin and thick deck mounting hardware kits available

# **Specifications**



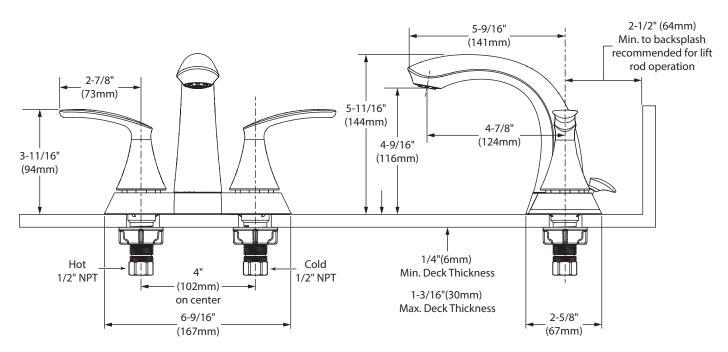
DARCY™

**Two-Handle 4" Centerset Lavatory Faucet** 

#### **Models:**

WS84550 series includes pop-up waste





# **CRITICAL DIMENSIONS**

(DO NOT SCALE)

FOR MORE INFORMATION CALL: 1-800-BUY-MOEN www.moen.com